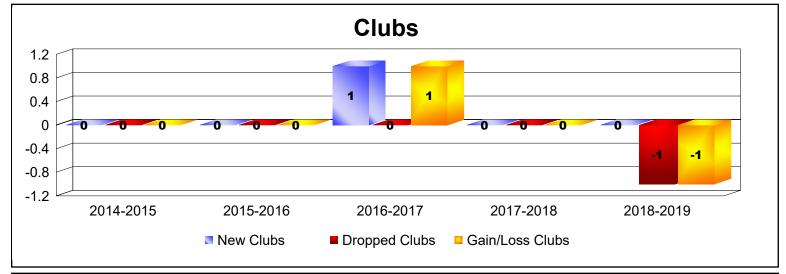
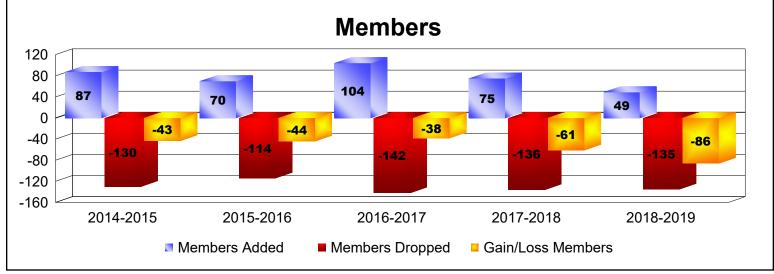
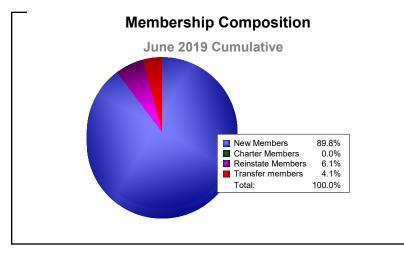
District 14 E

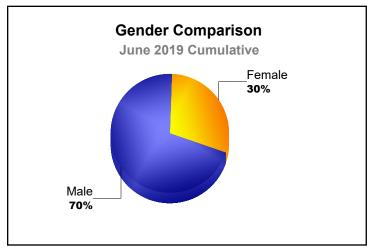
As of June 2019 Cumulative

Year	New Clubs	Dropped Clubs	Gain/ Loss Clubs	New Members	Charter Members	Reinstate Members	Transfer Members	Total Member Added	Total Members Dropped	Gain/ Loss Members
2014-2015	0	0	0	82	0	1	4	87	-130	-43
2015-2016	0	0	0	64	0	4	2	70	-114	-44
2016-2017	1	0	1	70	31	2	1	104	-142	-38
2017-2018	0	0	0	66	2	4	3	75	-136	-61
2018-2019	0	-1	-1	44	0	3	2	49	-135	-86
Average	0	0	0	65	7	3	2	77	-131	-54









MBR0065 Page 1 of 1 10/23/2019 1:29:16PM